Model 6010

Including:

Three-Way

6010 6010M 6" Flange 6" Flange with manual override





Features and Benefits

- Wide range of temperatures
- Heavy duty
- Self-contained
- Replaceable element
- Non-adjustable
- Rugged construction
- Tamper-proof
- Operate in any position
- Compact

Compact, reliable temperature control

Fluid Power Energy (FPE) thermostatic valves use the principle of expanding wax, which in the semi-liquid state undergoes large expansion rates within a relatively narrow temperature range. The self-contained element activates a stainless steel sleeve, which directs flow. All FPE thermostatic valves are factory set at predetermined temperatures: no further adjustments are necessary. A wide range of temperatures are available for water and oil temperature control applications.

When used in a diverting application, on start-up the total fluid flow is routed back to the main system. As fluid temperature rises to the control range, some fluid is diverted to the cooling system. As fluid temperature continues to increase, more flow is diverted. When the thermostat is in a fully stroked condition, all fluid flow is directed to the cooling system. FPE thermostatic valves may also be used in a mixing application.

In a mixing application, hot fluid enters the "B" port and colder fluid enters the "C" port. The flows mix and the thermostat adjusts to reach the desired temperature, exiting the "A" port.

Standard FPE thermostatic valve housings are made from aluminium and grey iron castings, however, ductile iron, bronze, steel and stainless steel housings are available.

Available Connections: 125# FF Flange, 150# RF Flange, 300# RF Flange, Navy and Metric Flanges.

Optional features: Manual Override, High Over Temp element, Plated element. Other options available upon request.



Thermostatic Valves

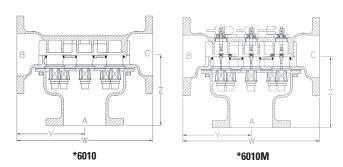
Model 6010

Specification

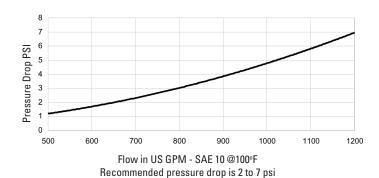
Model Number	Body Mate- rial (*)	Nominal Pipe Size	Principal Dimensions Units - inches (mm)				Max. width in	Flange Drilling			No. of elements	Approx. shipping	Notes for numbered
			"X"	"Y"	"W"	"Z"	other plane	No. of holes	Dia. of holes	Bolt circle		weight	end notes
*6010	A, B, D	6" 125# FF Flange	N/A	9 5/8 (244.48)	19 1/4 (488.95)	10 (254.00)	18 (457.20)	8	7/8 (22.23)	9 1/2 (241.30)	9	A=160#, B=195#, D=160#	
	S, SS	6" 150# RF Flange	N/A	9 5/8 (244.48)	19 1/4 (488.95)	10 (254.00)	18 (457.20)	8	7/8 (22.23)	9 1/2 (241.30)	9	S & SS=177#	
*6010M	A, B, D	6" 125# FF Flange	N/A	9 5/8 (244.48)	19 1/4 (488.95)	10 (254.00)	18 (457.20)	8	7/8 (22.23)	9 1/2 (241.30)	9	A=163#, B=198#, D=163#	Manual override
	S, SS	6" 150# RF Flange	N/A	9 5/8 (244.48)	19 1/4 (488.95)	10 (254.00)	18 (457.20)	8	7/8 (22.23)	9 1/2 (241.30)	9	S & SS=180#	Manual override

* Replace * with body material type: A = Cast iron, B = Bronze, D = Ductile iron, S = Steel, SS = Stainless Steel For port sizes not shown consult factory.

Pressure Ra	Pressure Ratings					
Material	PSI					
A, B, D	150					
S, SS	275					



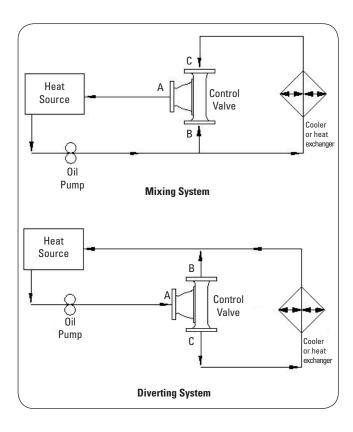
Flow vs. Pressure Drop





Thermostatic Valves

Model 6010



Spare Parts

Part Number	Description				
*6010	Valve body (*See table for material)				
*6020	Valve cover (*See table for material)				
2071	Lip seal				
6080-C	Gasket				
2050-Temp	Thermostat (Temp to follow dash)				
1604	Hex bolt				
1605	Lock washer				
1590	Nameplate				
FPE Model 6000	Replacement kit (includes the following:)				
6080C	Gasket				
(9) 2071	Lip seal				
(9) 2050-Temp	Thermostat (Temp to follow dash)				

Local Distributor / Partner:



HUEGLI TECH AG (LTD) Murgenthalstrasse 30 4900 Langenthal Switzerland Phone: +41 62 916 50 30 Fax: +41 62 916 50 35